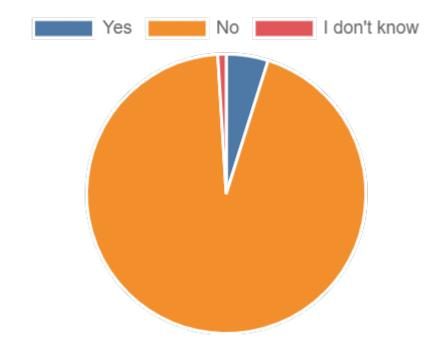
Statistics: Feedback survey for the European Citizens' Panel on Learning Mobility

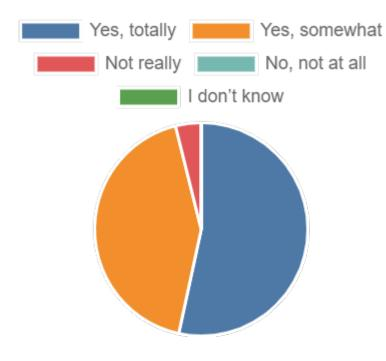
Have you ever participated in a citizen participation process before?

		Answers	Ratio
Yes		5	4.72 %
No		97	91.51 %
I don't know		1	0.94 %
No Answer	•	3	2.83 %



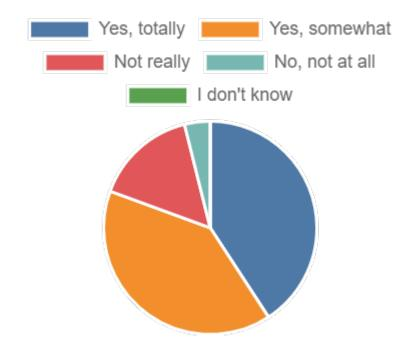
Are you overall satisfied with the Citizens' Panel?

	Answers	Ratio
Yes, totally	55	51.89 %
Yes, somewhat	44	41.51 %
Not really	4	3.77 %
No, not at all	0	0 %
I don't know	0	0 %
No Answer	3	2.83 %



Do you think that you had enough time during the sessions to discuss the topic and develop ideas?

		Answers	Ratio
Yes, totally		42	39.62 %
Yes, somewhat		41	38.68 %
Not really		16	15.09 %
No, not at all	0	4	3.77 %
I don't know		0	0 %
No Answer	l	3	2.83 %

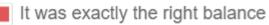


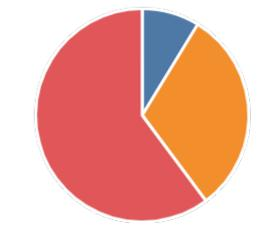
What do you think about the balance between time spent in plenaries and time spent in working groups?

		Answers	Ratio
I would have preferred to spend more time in plenary		9	8.49 %
I would have preferred to spend more time in working groups		32	30.19 %
It was exactly the right balance		62	58.49 %
No Answer	I	3	2.83 %

I would have preferred to spend m...

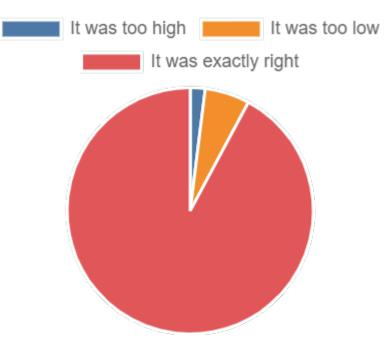
I would have preferred to spend m...





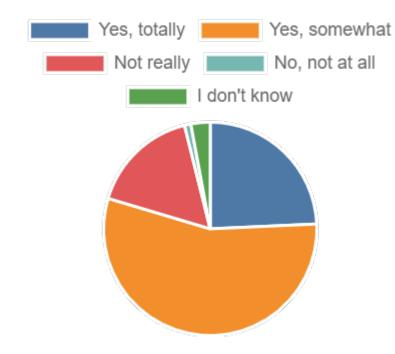
What do you think about the overall number of citizens? (150)

		Answers	Ratio
It was too high	I	2	1.89 %
It was too low		6	5.66 %
It was exactly right		94	88.68 %
No Answer	0	4	3.77 %

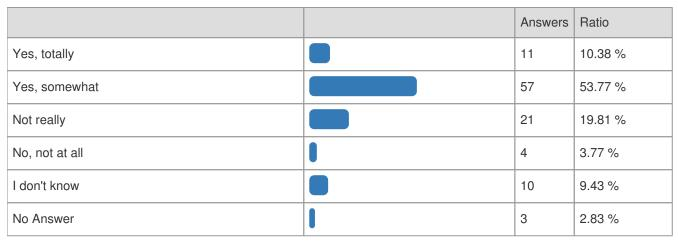


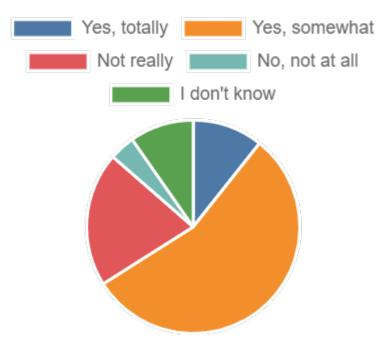
Do you think that the Citizens' Panel represented the whole society?

		Answers	Ratio
Yes, totally		25	23.58 %
Yes, somewhat		57	53.77 %
Not really		17	16.04 %
No, not at all		1	0.94 %
I don't know	l	3	2.83 %
No Answer	l	3	2.83 %



Do you believe that the recommendations of the Citizens' Panel will have an impact?





The information kit received before the first session : The information kit was easy to understand.

		Answers	Ratio
I strongly agree		62	58.49 %
I somewhat agree		34	32.08 %
I neither agree nor disagree		6	5.66 %
I somewhat disagree		1	0.94 %
I strongly disagree		0	0 %
No Answer	•	3	2.83 %

The information kit received before the first session : The information kit was well-balanced.

		Answers	Ratio
I strongly agree		46	43.4 %
I somewhat agree		41	38.68 %
I neither agree nor disagree		10	9.43 %
I somewhat disagree	I	3	2.83 %
I strongly disagree	I	3	2.83 %
No Answer	I	3	2.83 %

The information kit received before the first session : The information kit was useful for the preparation of the session.

		Answers	Ratio
I strongly agree		51	48.11 %
I somewhat agree		33	31.13 %
I neither agree nor disagree		10	9.43 %
I somewhat disagree		8	7.55 %
I strongly disagree		1	0.94 %
No Answer	0	3	2.83 %

I strongly agree

I somewhat agree

I neither agree nor disagree

I somewhat disagree

I strongly disagree



The input of the speakers during the three sessions : The input of the speakers was easy to understand.

		Answers	Ratio
I strongly agree		54	50.94 %
I somewhat agree		36	33.96 %
I neither agree nor disagree		9	8.49 %
I somewhat disagree	l	3	2.83 %
I strongly disagree		1	0.94 %
No Answer	I	3	2.83 %

The input of the speakers during the three sessions : The input of the speakers was well-balanced.

	Answers	Ratio
I strongly agree	41	38.68 %
I somewhat agree	49	46.23 %
I neither agree nor disagree	5	4.72 %
I somewhat disagree	5	4.72 %
I strongly disagree	1	0.94 %
No Answer	5	4.72 %

The input of the speakers during the three sessions : The input of the speakers was useful for the working group discussions.

	Answers	Ratio
I strongly agree	42	39.62 %
I somewhat agree	40	37.74 %
I neither agree nor disagree	15	14.15 %
I somewhat disagree	4	3.77 %
I strongly disagree	1	0.94 %
No Answer	4	3.77 %



The answers to the fact-checking questions during the sessions : The answers to the fact-checking questions were easy to understand.

		Answers	Ratio
I strongly agree		32	30.19 %
I somewhat agree		49	46.23 %
I neither agree nor disagree		18	16.98 %
I somewhat disagree	I	2	1.89 %
I strongly disagree		1	0.94 %
No Answer	•	4	3.77 %

The answers to the fact-checking questions during the sessions : The answers to the fact-checking questions were well-balanced.

	Answers	Ratio
I strongly agree	25	23.58 %
I somewhat agree	53	50 %
I neither agree nor disagree	19	17.92 %
I somewhat disagree	5	4.72 %
I strongly disagree	0	0 %
No Answer	4	3.77 %

The answers to the fact-checking questions during the sessions : The answers to the fact-checking questions were useful for progressing in the discussions.

		Answers	Ratio
I strongly agree		35	33.02 %
I somewhat agree		42	39.62 %
I neither agree nor disagree		18	16.98 %
I somewhat disagree	0	4	3.77 %
I strongly disagree		1	0.94 %
No Answer		6	5.66 %

I strongly agree
I somewhat agree
I neither agree nor disagree
I somewhat disagree
I strongly disagree

The discussions in the working group : In the working group, I felt very respected.

		Answers	Ratio
I strongly agree		77	72.64 %
I somewhat agree		23	21.7 %
I neither agree nor disagree	l	2	1.89 %
I somewhat disagree		1	0.94 %
I strongly disagree		0	0 %
No Answer		3	2.83 %

The discussions in the working group : In the working group, I have learned a lot.

		Answers	Ratio
I strongly agree		57	53.77 %
I somewhat agree		34	32.08 %
I neither agree nor disagree		10	9.43 %
I somewhat disagree	l	2	1.89 %
I strongly disagree		0	0 %
No Answer	I	3	2.83 %

The discussions in the working group : In the working group discussions, my opinion made a difference.

		Answers	Ratio
I strongly agree		32	30.19 %
I somewhat agree		51	48.11 %
I neither agree nor disagree		16	15.09 %
I somewhat disagree	l	3	2.83 %
I strongly disagree		1	0.94 %
No Answer	I	3	2.83 %

The discussions in the working group : In the working group, I've had an influence on the recommendations.

		Answers	Ratio
I strongly agree		47	44.34 %
I somewhat agree		38	35.85 %
I neither agree nor disagree		14	13.21 %
I somewhat disagree	•	3	2.83 %
I strongly disagree		1	0.94 %
No Answer	•	3	2.83 %

The facilitator of my working group : The facilitator of my working group was fair.

		Answers	Ratio
I strongly agree		79	74.53 %
I somewhat agree		21	19.81 %
I neither agree nor disagree	I	2	1.89 %
I somewhat disagree		1	0.94 %
I strongly disagree		0	0 %
No Answer		3	2.83 %

The facilitator of my working group : The facilitator of my working group was neutral.

		Answers	Ratio
I strongly agree		71	66.98 %
I somewhat agree		23	21.7 %
I neither agree nor disagree		8	7.55 %
I somewhat disagree		1	0.94 %
I strongly disagree		0	0 %
No Answer	I	3	2.83 %

The facilitator of my working group : The facilitator of my working group was helpful.

		Answers	Ratio
I strongly agree		71	66.98 %
I somewhat agree		26	24.53 %
I neither agree nor disagree		5	4.72 %
I somewhat disagree		1	0.94 %
I strongly disagree		0	0 %
No Answer	I	3	2.83 %

The facilitator of my working group : The facilitator of my working group made sure that everyone had a say.

		Answers	Ratio
I strongly agree		88	83.02 %
I somewhat agree		9	8.49 %
I neither agree nor disagree	0	4	3.77 %
I somewhat disagree		1	0.94 %
I strongly disagree		1	0.94 %
No Answer		3	2.83 %

The other citizens in my working group : The other citizens expressed views that were different from my own views.

		Answers	Ratio
I strongly agree		36	33.96 %
I somewhat agree		50	47.17 %
I neither agree nor disagree		13	12.26 %
I somewhat disagree	I	2	1.89 %
I strongly disagree	I	2	1.89 %
No Answer	I	3	2.83 %

The other citizens in my working group : The other citizens provided good arguments for their opinions.

		Answers	Ratio
I strongly agree		42	39.62 %
I somewhat agree		49	46.23 %
I neither agree nor disagree		8	7.55 %
I somewhat disagree	I	3	2.83 %
I strongly disagree		0	0 %
No Answer		4	3.77 %

The other citizens in my working group : The other citizens were willing to find compromise.

		Answers	Ratio
I strongly agree		50	47.17 %
I somewhat agree		47	44.34 %
I neither agree nor disagree		4	3.77 %
I somewhat disagree	I	2	1.89 %
I strongly disagree		0	0 %
No Answer	1	3	2.83 %

The other citizens in my working group : The other citizens all had a similarly strong influence on the recommendations.

		Answers	Ratio
I strongly agree		46	43.4 %
I somewhat agree		36	33.96 %
I neither agree nor disagree		14	13.21 %
I somewhat disagree		6	5.66 %
I strongly disagree		1	0.94 %
No Answer	•	3	2.83 %

Has your knowledge about learning mobility increased during the Citizens' Panel?

	Answers	Ratio
Yes, totally	65	61.32 %
Yes, somewhat	33	31.13 %
Not really	5	4.72 %
No, not at all	0	0 %
I don't know	0	0 %
No Answer	3	2.83 %

Has your opinion towards learning mobility changed during the Citizens' Panel?

		Answers	Ratio
Yes, totally		34	32.08 %
Yes, somewhat		41	38.68 %
Not really		18	16.98 %
No, not at all		8	7.55 %
I don't know	l	2	1.89 %
No Answer		3	2.83 %

Do you now feel more competent in political matters than before the Citizens' Panel?

		Answers	Ratio
Yes, totally		36	33.96 %
Yes, somewhat		43	40.57 %
Not really		21	19.81 %
No, not at all		1	0.94 %
I don't know		1	0.94 %
No Answer	0	4	3.77 %

Has your view on the European Union changed during the Citizens' Panel?

	Answers	Ratio
Yes, it has become more positive	64	60.38 %
Yes, it has become more negative	1	0.94 %
No, it has remained the same	29	27.36 %
I don't know	8	7.55 %
No Answer	4	3.77 %

What is your gender?

		Answers	Ratio
Male		48	45.28 %
Female		55	51.89 %
Other		0	0 %
No Answer	I	3	2.83 %

How many years of full-time education have you completed? (including primary school)	

		Answers	Ratio
1		0	0 %
2		0	0 %
3		1	0.94 %
4		0	0 %
5	l	2	1.89 %
6		0	0 %
7		0	0 %
8		1	0.94 %
9		0	0 %
10	l	2	1.89 %
11	l	2	1.89 %
12		11	10.38 %
13		5	4.72 %
14		7	6.6 %
15		14	13.21 %
16		14	13.21 %
17		10	9.43 %
18		12	11.32 %
19		6	5.66 %
20	•	4	3.77 %
21		1	0.94 %
22	l	2	1.89 %
23		1	0.94 %
24	l	2	1.89 %
25	•	4	3.77 %
No Answer		5	4.72 %